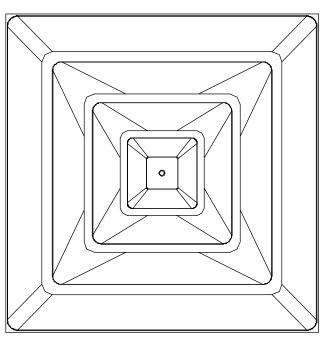
SUBMITTAL DRAWING

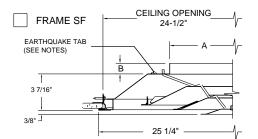
- Steel (1300A) or Aluminum (A1300A) construction
- Frame SF (surface mount) includes an aluminum mounting frame
- Adjustable pattern controllers on the cores
- · Standard finish is white

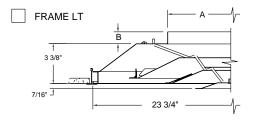
- Two earthquake tabs are standard on all frame styles
- Core is non-removable
- Optional round damper to be ordered separately
- Damper is adjustable through hole in center cone

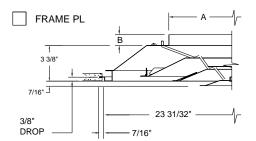
<u>Face View</u> See specific frame details for dimensions

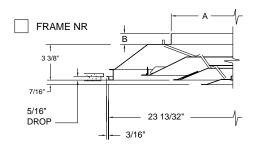


NOMINAL NECK SIZE	SERIES 1300 STEEL & ALUMINUM A	SERIES 1300 STEEL B	SERIES A1300 ALUMINUM B
6	5 7/8"	1"	1 1/2"
8	7 7/8"	1"	1 1/2"
10	9 7/8"	1 1/2"	1 1/2"
12	11 7/8"	1 1/2"	1 1/2"
14	13 7/8"	1 1/2"	1 1/2"
15	14 7/8"	1 1/2"	1 1/2"









Dimensions are in inches, Product information subject to change without notice

PROJECT:	SUBMITTED BY:	DATE: 7-15-00	SD-1598.1
ARCHITECT:		1300A & A	1300A Series
ENGINEER:	Adjustable Patter		attern Diffuser
CONTRACTOR:		w/Round Ned	
LOCATION:		24 x 24 modu	ıle