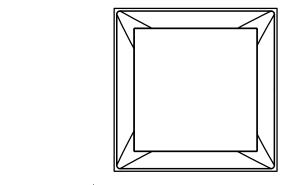
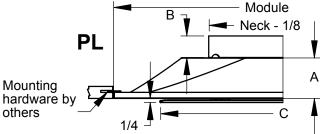
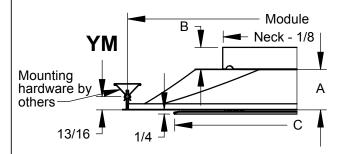
★ Tuttle & Bailey®

Submittal Drawing

- Architectural, plaque faced diffuser
- Removable center panel for easy damper access
- Standard finish is white (WH)
- Optional round dampers and baffle kits ship loose for field installation

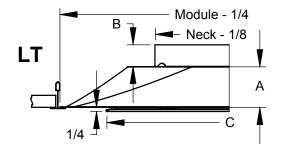


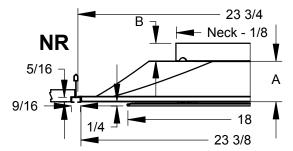




						Avai	lable	Fran	าe St	yles
Model	Module	Neck	Α	В	С	SF	LT	PL	ΥM	NR
T1100	12x12	6	1 1/8	1 1/8	9	Χ	Χ	Х	Χ	
		8	1 1/8	1 1/4	9	Х	Х	Х	Χ	
	24x24	6,8	2 1/2	1 1/4	18	Х	Х	Х	Χ	Χ
		10,12,14,15	2 1/2	1 3/8	18	Х	Х	Х	Χ	Χ
A1100	24x24	6,8	2 1/2	1 1/4	18	Х	Χ			Χ
		10,12,14,15	2 1/2	1 3/8	18	Х	Х			Χ

"X" denotes available





Options

T1100 (Steel Construction) A1100 (Aluminum Construction)

Accessories

MIB* (Molded Insulation Blanket) ETB (Earthquake Tabs)

Available Colors

WH (White) ML (Mill)
AP (Aluminum Paint)
OW (Off-White) FB (Flat Black)
MP (Match Paint

* - See SD-2007 for MIB option submittal Dimensions in inches

Job: Location: Architect: Engineer:	Submitted By:		T1100 & A1100 Plaque Faced Diffuser Steel or Aluminum
Contractor:	SD-2006	Rev: A (04/05)	